

# Creately for Microsoft Teams

Deployment guide

Introduction	3					
Overview of Creately in Teams	3					
Deployment guidance for Microsoft 365 administrators						
Prerequisites	4					
Sign into the Microsoft Teams admin center	4					
Set Global (org-wide) app permission policies	5					
Activate Creately in Teams	6					
Troubleshooting and additional resources	9					
Deployment guidance for Teams users	9					
Prerequisites	9					
Add Creately to Teams	9					
Sign into Creately	11					
Start using Creately	11					
Additional resources	11					

## 1. Introduction

This document provides guidance for Microsoft 365 administrators to deploy Creately in Microsoft Teams. This document also includes information for Teams users to get started with Creately.

## 1.1 Overview of Creately in Teams

• Application description

Creately is a work management platform that runs on a smart visual canvas. Teams use it to brainstorm, plan, manage projects, and capture knowledge in a single space. It connects and centralizes work items from multiple apps, docs, and people in a central location. This makes it easier for teams to ideate, map out processes, add in-depth details, and build the systems to execute the processes right inside Creately.

Creately combines visual collaboration and diagramming, workflow and project management, wiki and note-taking together to provide a no-code environment where users can build and model their own operating system for work.

Creately is trusted by over 8 million users and is used by teams at leading organizations including Netflix, Amazon, NASA, Disney, and PayPal.

• Key benefits

Infinite space to visually create and organize any structure.

Create custom databases for any kind of information from tasks, HR personnel records to matters for law firms.

Work remote or hybrid with real-time cursor tracking, in-built video chat and proper in-context comments and tasks.

Create docs and notes to go deeper from the high-level visual views. Two-way link to other docs, shapes or data with @mentions.

Built-in agile project management tools and integrations to popular project management systems.

1000+ specially-designed shapes and connectors for intuitive diagramming.

Visuals that are backed by databases, update once, reflect in multiple view types of workflows.

Every change is recorded separately. Name versions in history to keep track of key points in the evolution of the workspace. Branch out from an earlier version if needed.

• Features

Visual Workspaces Custom Databases Task Management Multi-player Collaboration Wiki & Notes Modeling and Diagramming

## 2. Deployment guidance for Microsoft 365 administrators

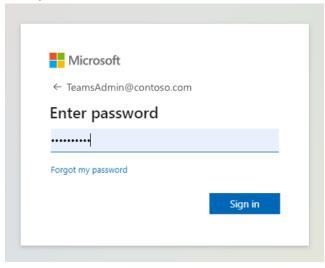
## 2.1 Prerequisites

Prior to deploying Creately in Microsoft Teams, ensure that you have:

- An active Microsoft 365 subscription
- Access to a Microsoft 365 administrator account
- Activated Microsoft Teams for your organization

## 2.2 Sign into the Microsoft Teams admin center

- 1. Go to https://admin.teams.microsoft.com/
- 2. Enter your administrator credentials



3. Access the Teams admin center dashboard.

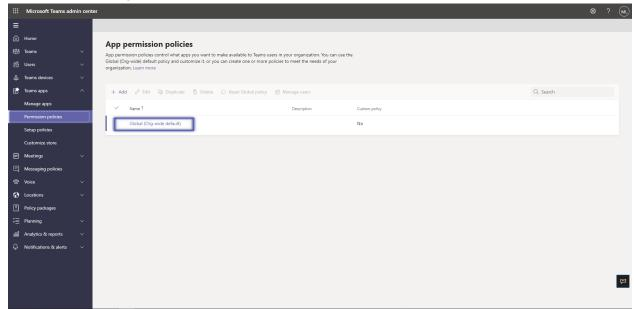
	Microsoft Teams adr	min center	r					Ø	3 ? (ML
≡									
•			Dashboard						
දීරි	Teams	~	Dashboard						
දර	Users	~	Organization information		Deploying Teams workload	User search			
\$	Teams devices	~		Oct 19, 2021	Use the Start button to create a Teams service management team for the	Search by display or username		Q	
B	Teams apps	^		Organization created	features you want to roll out. We'll provide you with your organization's				
	Manage apps		Contoso	United States	assessment, task-driven Planner plan and other resources to streamline the roll out.	() Pocont co	arches will show up here.		
	Permission policies			Country or region	Start	() Recent se	arches will show up here.		
	Setup policies					View users →			
	Customize store					View users 🍽			
Ē	Meetings	~	Teams user activity		Release notes	Learn more			
Ę	Messaging policies					Upgrade to Microsoft Teams	-		
ම	Voice	~	Last 7 days Last 30 days Last 90	days	Teams admin center release notes	How to roll out Teams	Chat, teams, and channels		
٢	Locations	~			channel)	Manage Teams settings	Guest and external access in Teams		
1	Policy packages		<ol> <li>No dat</li> </ol>	a available.	channel)	Get Teams clients	Support remote workers using		
≈≣	Planning	~			📷 Teams app What's new		Teams		
<b>4</b> 11	Analytics & reports	~				Show more →			
¢	Notifications & alerts	~	View details →						
			Training						
			Admin training for Teams						_
			Instructor-led training for Teams						<b>_</b>
			End user training for Teams						
			M365 Teamwork on Microsoft						

## 2.3 Set Global (org-wide) app permission policies

4. Select the Teams apps dropdown followed by Permission policies.

	Microsoft Teams ad	lmin cent					© ? (ML
≡							
ଭ	Home		App permission policies				
දීරි	Teams	~	App permission policies control what apps you want to make ava	ailable to Teams users in your organization. You can use t	he		
රී	Users	~	Global (Org-wide) default policy and customize it. or you can cre organization. Learn more	ate one or more policies to meet the needs of your			
\$	Teams devices	~					
₿	Teams apps	^	+ Add 🖉 Edit 🕼 Duplicate 🖞 Delete 💭 Res	set Global policy 🕺 Manage users		Q Search	
	Manage apps		✓ Name↑	Description	Custom policy		
	Permission policies		Global (Org-wide default)		No		
	Setup policies						
	Customize store						
	Meetings	~					
	Messaging policies Voice	~					
	Locations	ž					
-	Policy packages	Ů					
	Planning	~					
	Analytics & reports	~					
¢	Notifications & alerts	~					
							Ģ

5. Click on Global (Org-wide default)



6. Under **Third-party apps**, ensure that **Allow all apps** is selected. Or, choose **Allow specific apps and block others** and search for Creately to add it to the list of approved apps.

	Microsoft Teams adr	nin cen	ter	۵	? (ML)
≡			App parmission policies ( Global		
ඛ	Home		Global		
දිටියි	Teams				
දර	Users		Description		
ا	Teams devices				
B	Teams apps		Microsoft apps Choose which Teams apps published by Microsoft or its partners can be installed by your users.		
	Manage apps		⊘ Allow all apps		
			Allow all apps		
	Setup policies		Third-party apps		
	Customize store		Choose which teams appa publiced by a third-party that can be installed by your users.		
Ē	Meetings		⊘ Allow all apps ∨		
Ę	Messaging policies		O Allow all apps Over can retain and use any app buildhed by third-parties in the		
6	Voice		Construction and out on the operation of the construction of the c		
۲	Locations		Allow specific apps and block all others     Allow specific apps and block all others		
1	Policy packages		ones would be blocked.		
:≣	Planning		Block specific apps and allow all others     Add which apps you want to block from the store and all the other		
สมั	Analytics & reports		ons would be allowed.		
¢	Notifications & alerts		O Block all apps Users can't instal apps that are published by third-parties in the		
			Teams app store.		
					_
					þ

## 2.4 Activate Creately in Teams

7. Select Manage apps and search for Creately

	Microsoft Teams ad	min cent	ter							⊚ ?	ML
≡											
ഹ	Home		Manage apps						0.0	-wide app settings	
8 <u>0</u> 3	Teams		When you are managing apps for your o						Uig	wide app seconds	<u>ار ا</u>
සී	Users		organization's app store. You can then u specific users. Learn more	se app permission and app setu	policies to configure what ap	ps will be available for					
٨	Teams devices										
B	Teams apps	^	Pending approval								
L			0 0								
	Permission policies			sustom apps							
	Setup policies										
	Customize store		+ Upload 🗸 Allow 🖉 Block	🖉 Customize 🛛 Add t	to team   1211 items				Q Search by name		3
<u> </u>	Meetings Messaging policies		✓ Name↑	Certification (1)	Publisher	Publishing status (i)	Status (i)	Licenses (i)		Permissions (1)	-
9				-			-	-	Custom app	-	
-	Locations		1-on-1 Hub		Appfluence Inc		Allowed		No	View details	
_	Policy packages		10xGoals	Publisher attestation	xto10x Technologies		Allowed		No	View details	
	Planning		15Five		15Five, Inc.		Allowed		No		
สมั	Analytics & reports		🕅 360 Tours		Apithings		Allowed		No	View details	
¢	Notifications & alerts		d 365-QA	Publisher attestation	Advantive		Allowed		No		
			365Projects	Publisher attestation	365Apps		Allowed		No	View details	
			7Geese		7Geese		Allowed		No		
				Publisher attestation	8x8. Inc		Allowed		No		Ţ
			• • • • • •	r uonarier attestation	ono, me		Anowed	-			

8. Click on the check mark next to Creately and select Allow.

`			acom/policies/manage-apps					L	A 12 Cr 🖝 🐸	· •		· ·
	Microsoft Teams adn	nin center			D Search - Preview				:	<u>↓</u> 🖾 :	⊜ ?	нс
≡												
බ	Dashboard		Manage apps							Org-wide app	settings	
ზტვ	Teams	~		e to users in your organization by	allowing and blocking apps. Ye	u can also unload and				org mac opp	, settings	
දිරි	Users	~	approve custom apps. After ma	naging apps on this page, you ca cific users in your organization's a	n use app permission and app :							
ቆ	Teams devices	~										
₿	Teams apps	^	Pending approval		Featured app	VIEW DETAILS						
	Manage apps				< MyHub	>						
	Permission policies		O Submitted custom apps	O Updated custom apps	Enable your org manage M365	anization to create and vorkspaces in one place.						
	Setup policies											
æ	Customize store Meetings	~	Browse by Everything ~									
_	Meetings Messaging policies	Ň										
	Voice	~	+ Upload 🗸 Allow	🖉 Block 🧷 Customize 👫	Add to team   1 item selecte	d			Q Creately		×	
_	Locations	~	✓ Name↑	Certification ③	Publisher	Status ③	Licenses (i)	Permissions (i)	Version			
	Enhanced encryption p		🗸 😄 Creately		Creately	Allowed						
												Ξ.
1	Planning	~										
<i>s</i> ii	Analytics & reports	~										
¢	Notifications & alerts	~										
												œ

9. Click Allow to let users access Creately in Teams.

~		is.inicroso	iccom/policies/manage-apps						R 📲 U 😡 🌚	· • • •	
	Microsoft Teams admi	in cente			D Search - Preview					¥ ⊠ §	§ ?
≡											
ඛ		- 1	Manage apps							Org-wide app	
දීරි		~								Org-wide app	settings
දර		~	approve custom apps. After m	anaging apps on this page, yo	on by allowing and blocking apps. You ou can use app permission and app se						
♣		~	what apps are available for spe	ecific users in your organizatio	on's app store. Learn more						
₿		^									
			Pending approval		Featured app						
		_	0	0		ation manage OKRs better.	<b>`</b>				
		_	Submitted custom apps	Updated custom apps			_				
		_			Allow application?		×				
÷		~	Browse by Everything $\vee$		You are allowing this app to be ava won't be available to them if they I						
Ę		_	+ Upload 🗸 Allow	Block Customize					Q Creately		× ø
®		~	✓ Name Ť	Certification ③		A	llow Cancel	Permissions ①	Version		
٢		~		Certification						_	_
G		_	<ul> <li>Creately</li> </ul>		Creately	Allowed		View details	1.0.0		
		_									
ĩ≣		~									
sii		~									
¢		~									

10. Click on the application to review the permission policies.

~		ins.inicroso	iccom/policies/manage-apps		-	- 1		E	ਸ 📲 ਯ 🛩 👳	T 📷 😇	~ u 😈
	Microsoft Teams adn	nin center			♀ Search - Preview						🕸 ? I
≡											
	Dashboard		Manage apps							Org-wide app	
8 <u>6</u> 3	Teams	~	• • • •		by allowing and blocking apps. Ye					Org-wide app	secungs
	Users	~	approve custom apps. After n		can use app permission and app						
	Teams devices	~	what apps are available for sp	ecine users in your organization	s app store. Learn more						
B	Teams apps	^									
	Manage apps		Pending approval		Featured app	VIEW DETAILS					
	Permission policies		O Submitted custom apps	O Updated custom apps		nization manage OKRs better.					
	Setup policies		Submitted custom apps	opdated custom apps	• •						
	Customize store										
	Meetings	~	Browse by Everything \								
	Messaging policies		+ Upload 🗸 Allow	🖉 Block 🥒 Customize	8 Add to team   1 item select	rd			Q Creately		× ©
	Voice	~	✓ Name↑	Certification ①	Publisher	Status (1)	Licenses ①	Permissions ①	Version		
	Locations	~	🗸 😄 Creately		Creately	Allowed		View details	1.0.0		
	Enhanced encryption p		createry		creately	Allowed			1.0.0		
	Policy packages										
	Planning	~									
	Analytics & reports	~									
¢	Notifications & alerts	~									

 Click on **Permissions**, then **Review permissions** to launch a new window with the requested permissions. Click **Accept**.

	Microsoft Teams adm	in cent	ter		𝒫 Search - Preview		1 ₪	۵	? (нс
≡			Manage apps \ Creately						
බ	Dashboard		-						
දීරි	Teams		Creately						
දරී	Users		Creately			📑 Sign in to your account - Google Chrome — 🗆 🗙			
æ	Teams devices			Status 🛈	New version	login.microsoftonline.com/04b43cc2-ea32-428b-8d2e-4b24fefcdb0c/reprocess?ctx=rQl			
B	Teams apps		$\mathbf{C}$	Published version	↑ Upload file	Microsoft			
	Manage apps			1.0.0		hashanc@cgxdeveloper.onmicrosoft.com			
	Permission policies		By using this app, you	ur users agree to the Privacy policy as	nd Terms of use.	Permissions requested			
	Setup policies					Review for your organization			
	Customize store		About Permissio	ions		Creately CINERGIX PTY LTD 🐡			
Ē	Meetings		Org-wide permis	sions		This app would like to:			
E	Messaging policies		This app has been gra view details.	anted consent for some permi	issions. Go to Azure Active Directory to	<ul> <li>Maintain access to data you have given it access to</li> </ul>			
ଚ	Voice					<ul> <li>Sign in and read user profile</li> </ul>			
۲	Locations		users in your organizati		ns that this app requires for all of your won't have to review and accept the tarted.	If you accept this app will get access to the specified resources for all users in your organization. No one else will be prompted to review these permissions.			
G	Enhanced encryption p			to grant admin consent. Learn m		Accepting these permissions means that you allow this app to use your data as specified in their terms of service and privacy statement. The publisher has not provided links to their terms for you to review. You			
	Policy packages			grant aumin consent. Leann	litte	can change these permissions at https://myapps.microsoft.com. Show details			
1	Planning		Review permissi			Does this app look suspicious? Report it here			
sii	Analytics & reports		Resource-specific	c consent (RSC) permis	sions	Cancel Accept			
¢	Notifications & alerts			(.i.be) permis					
						Terms of use Privacy & cookies			Ţ

12. If necessary, review the **Settings** for the application.

## 3. Deployment guidance for Teams users

## 3.1 Prerequisites

• Active Teams account

## 3.2 Add Creately to Teams

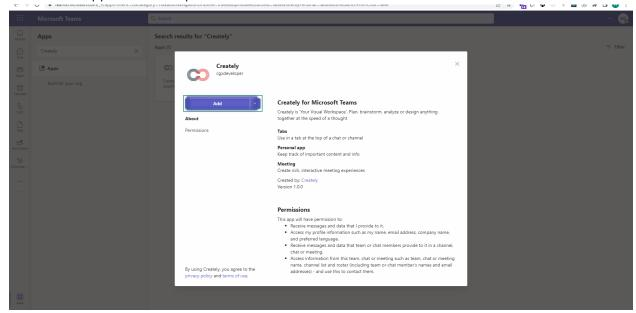
- 1. Open Teams and sign in.
- 2. Select the Apps icon on the left rail of the Teams window.

:: Microsoft Teams	Q. Search				
en por	Apps Search all apps Q. Home > Peatured Popular on Teams Top picks What's new	Add apps to increase you Achieve more time in less time. Learn about apps in Tearns	our productivity!	0	🛪 🌽
	Categories Education	What's new			See all
	Productivity Image & video galleries Project management Utilities Social	Beagle Decision Point     Global Wriner – Microsoft Teams App Challenge (April 21) - Beat Productivity Tool on Microsoft Teams (April 21) Beagle is a	DigiLEAN DigiLEAN AS Manage your daily operations with our all-in- one platform. Everything from performance boards to incident- and improvement	Euclidean Stream	Kippa KLPHS Technologies inc. Kippa is the Reminder bot for Microsoft Teams. From right Inside Teams, remind yourself or your team-members about the events which
	See more	All apps			
	App reatures Personal apps Bots Tabs Connectors Messaging	Forms Microsoft Corporation Easily create surveys, quitzes and polis.	Tasks by Planner and To Do Morent Corporation Tasks makes It easy to stay organized across all your Planner and To Do tasks. Create, assign, and track tasks individually or collaboratively	CneNote Moresti Corporation Use OneNote to collaborate on digital incles and notebooks and share them with your team.	Power BI Microsoft Corporation Use Power BI to discover actionable insights in your data and make data-driven decisions by sharing and collaborating everyday using
0	Meetings	Power Apps Microsoft Corporation Help your team work smartler by creating apps that correct to the data they use most, Add those apps to your channel so your team can	Praise Microsoft Corporation Show grafitude for peers who went above and beyond at work.	Approvals Mossert Corgonation The hub for your approvals across all systems that you creater, manage, and share. Get things done quickly with the ability to review and ta	SharePoint Microsoft Corporation Add a SharePoint page or list. Lists can be edited. Pages are read only in Teams.

3. Search for Creately

$\nabla \neg$	<ul> <li>teams.microsorc.com/_#/apps:mtent=zocateg</li> </ul>	อบ y = 10xaartonaangartononoone = ir uextskipin staneu success = laisextintei uyrei sonai = laisexstoret aunchiri onici lat = laise	ся <u>т</u> ы ч ч ты сигы — :
	Microsoft Teams	Q, Search	HC
Activity	Apps	Search results for "Creately"	
(=) Chat	Creately ×	Apps (1)	₩ Filter
COD Teams	👚 Apps	Creately Creately	
Calendar	Built for your org	Creately is "Your Visual Workspace". Plan, brainstorm, analyze or design anything together at the speed of a thought	
Galis			
D Files			
App Studio			
Developer			
CD Creately (Io			
CD Creately			
Apps			

4. Click on the application and press the Add button.

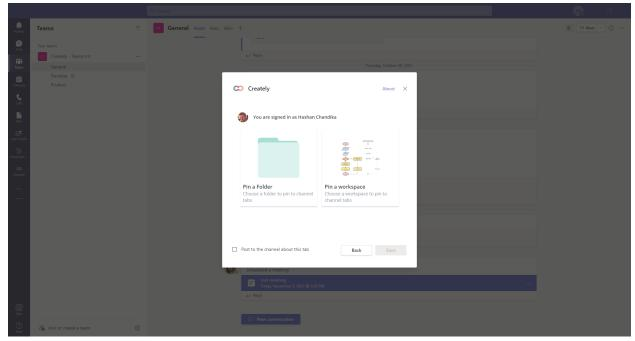


## 3.3 Sign into Creately

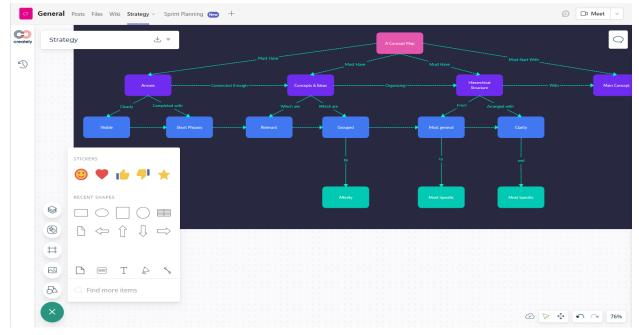
5. If necessary, list steps and include screenshots for signing into the application and getting started

## 3.4 Start using Creately

6. Pin a folder

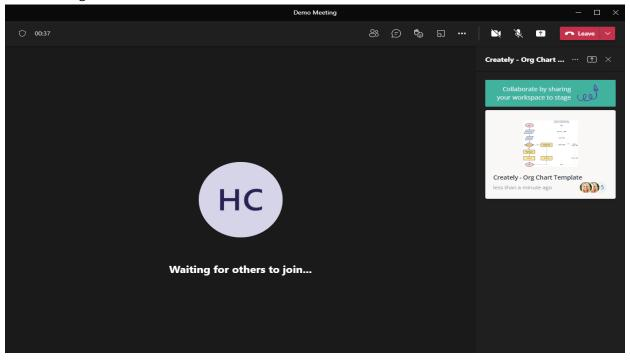


- a. Go to any chat or channel and click on "+" icon on the navigation bar.
- b. Select Creately from the app menu.
- c. You can either pin a folder or workspace
- 7. Edit Creately workspaces in MS Teams



- a. Once you have pinned a folder or workspace from Creately, it will appear on the navigation bar.
- b. To rename the tab, simply click on the "drop down" icon next to the name of the tab and click "Rename."
- c. Type a name of your preference.
- d. Team members in Microsoft Teams will be able to access and edit the folder or workspace based on the access permissions allowed on Creately app.

### 8. Share to Stage



- a. When in a live meeting, click on the "+" button on the top right corner to add Creately as an app.
- b. Click on the drop down menu and select "Add an App" to add Creately as an app to a meeting.
- c. Once you have added Creately, click on "Share to Stage" on the right sidebar to present a workspace to a meeting.

#### 3.5 Additional resources

- 9. Include links to additional resources, best practices, and tips
  - a. Click here to read more on how to set up Creately in MS Teams